

Washington State Institute for Public Policy

Benefit-Cost Results

Therapeutic communities (during incarceration) for individuals with substance use disorders

Adult Criminal Justice

Benefit-cost estimates updated December 2023. Literature review updated November 2016.

Current estimates replace old estimates. Numbers will change over time as a result of model inputs and monetization methods.

The WSIPP benefit-cost analysis examines, on an apples-to-apples basis, the monetary value of programs or policies to determine whether the benefits from the program exceed its costs. WSIPP's research approach to identifying evidence-based programs and policies has three main steps. First, we determine "what works" (and what does not work) to improve outcomes using a statistical technique called meta-analysis. Second, we calculate whether the benefits of a program exceed its costs. Third, we estimate the risk of investing in a program by testing the sensitivity of our results. For more detail on our methods, see our Technical Documentation.

Program Description: Prison-based therapeutic communities for substance use disorders are an intensive form of substance abuse treatment provided to individuals with substance use disorders. Although participants remain within correctional facilities, they live in a 24/7 therapeutic milieu apart from the general prison population. Therapeutic communities use a hierarchical social learning model, wherein participants earn increased social and personal responsibility as they progress through stages of treatment. Treatment involves a highly structured therapeutic environment, peer support, and peer accountability intended to teach participants prosocial norms and behaviors.

This meta-analysis excludes evaluations of programs targeting persons with co-occurring mental health and substance use disorders. Participants remained in these programs for 2 to 18 months with treatment on weekdays and live-in staff.

Benefit-Cost Summary Statistics Per Participant							
Benefits to:							
Taxpayers	\$3,502	Benefit to cost ratio	\$5.09				
Participants	\$334	Benefits minus costs	\$10,600				
Others	\$7,307	Chance the program will produce					
Indirect	\$2,050	benefits greater than the costs	65%				
Total benefits	\$13,193						
Net program cost	(\$2,593)						
Benefits minus cost	\$10,600						

The estimates shown are present value, life cycle benefits and costs. All dollars are expressed in the base year chosen for this analysis (2022). The chance the benefits exceed the costs are derived from a Monte Carlo risk analysis. The details on this, as well as the economic discount rates and other relevant parameters are described in our Technical Documentation.

Meta-Analysis of Program Effects											
Outcomes measured	Treatment age	No. of effect	Treatment N	Adjusted effect sizes and standard errors used in benefit-cost analysis				the	size (random effects		
		sizes		First time ES is estimated		ated	Second time ES is estimated			model)	
				ES	SE	Age	ES	SE	Age	ES	p-value
Crime	34	19	6263	-0.089	0.023	36	-0.089	0.023	46	-0.134	0.001
Employment ^ ^	34	5	1782	0.033	0.045	34	n/a	n/a	n/a	0.040	0.430
Illicit drug use disorder	34	3	993	-0.136	0.144	34	0.000	0.187	37	-0.122	0.410
Technical violations ^ ^	34	2	594	-0.033	0.087	34	n/a	n/a	n/a	-0.088	0.315

^{^^}WSIPP does not include this outcome when conducting benefit-cost analysis for this program.

Meta-analysis is a statistical method to combine the results from separate studies on a program, policy, or topic in order to estimate its effect on an outcome. WSIPP systematically evaluates all credible evaluations we can locate on each topic. The outcomes measured are the types of program impacts that were measured in the research literature (for example, crime or educational attainment). Treatment N represents the total number of individuals or units in the treatment group across the included studies.

An effect size (ES) is a standard metric that summarizes the degree to which a program or policy affects a measured outcome. If the effect size is positive, the outcome increases. If the effect size is negative, the outcome decreases.

Adjusted effect sizes are used to calculate the benefits from our benefit cost model. WSIPP may adjust effect sizes based on methodological characteristics of the study. For example, we may adjust effect sizes when a study has a weak research design or when the program developer is involved in the research. The magnitude of these adjustments varies depending on the topic area.

WSIPP may also adjust the second ES measurement. Research shows the magnitude of some effect sizes decrease over time. For those effect sizes, we estimate outcome-based adjustments which we apply between the first time ES is estimated and the second time ES is estimated. We also report the unadjusted effect size to show the effect sizes before any adjustments have been made. More details about these adjustments can be found in our Technical Documentation.

Detailed Monetary Benefit Estimates Per Participant								
Affected outcome:	Resulting benefits:1	Benefits accrue to:						
		Taxpayers	Participants	Others ²	Indirect3	Total		
Crime	Criminal justice system	\$3,109	\$0	\$7,030	\$1,554	\$11,693		
Illicit drug use disorder	Labor market earnings associated with illicit drug abuse or dependence	\$95	\$224	\$0	\$0	\$319		
Illicit drug use disorder	Health care associated with illicit drug abuse or dependence	\$269	\$42	\$277	\$135	\$722		
Illicit drug use disorder	Mortality associated with illicit drugs	\$29	\$68	\$0	\$1,657	\$1,754		
Program cost	Adjustment for deadweight cost of program	\$0	\$0	\$0	(\$1,296)	(\$1,296)		
Totals		\$3,502	\$334	\$7,307	\$2,050	\$13,193		

¹In addition to the outcomes measured in the meta-analysis table, WSIPP measures benefits and costs estimated from other outcomes associated with those reported in the evaluation literature. For example, empirical research demonstrates that high school graduation leads to reduced crime. These associated measures provide a more complete picture of the detailed costs and benefits of the program.

²"Others" includes benefits to people other than taxpayers and participants. Depending on the program, it could include reductions in crime victimization, the economic benefits from a more educated workforce, and the benefits from employer-paid health insurance.

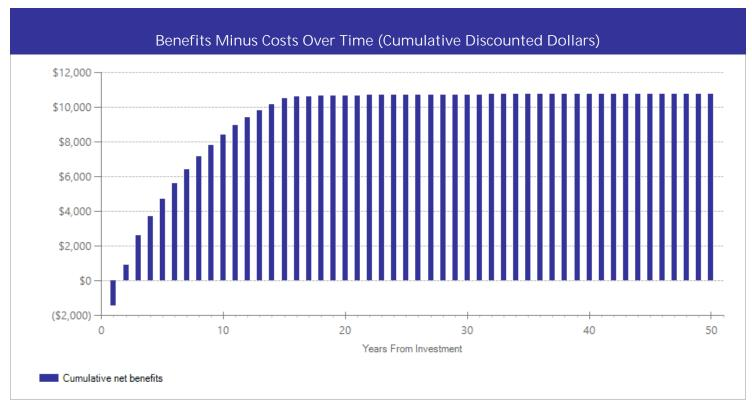
³"Indirect benefits" includes estimates of the net changes in the value of a statistical life and net changes in the deadweight costs of taxation.

Detailed Annual Cost Estimates Per Participant

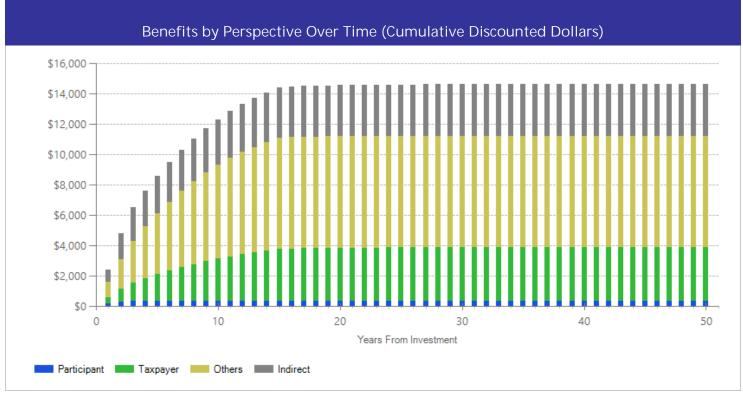
	Annual cost	Year dollars	Summary	
Program costs	\$2,198	2016	Present value of net program costs (in 2022 dollars)	(\$2,593)
Comparison costs	\$0	2016	Cost range (+ or -)	10%

Per-participant cost estimate provided by the Washington State Department of Corrections.

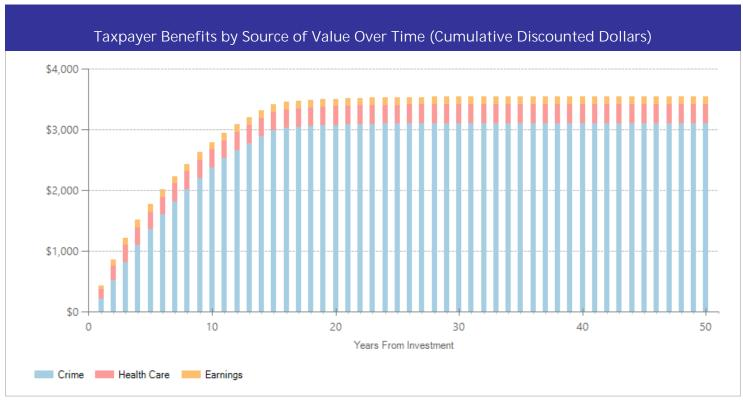
The figures shown are estimates of the costs to implement programs in Washington. The comparison group costs reflect either no treatment as usual, depending on how effect sizes were calculated in the meta-analysis. The cost range reported above reflects potential variation or uncertainty in the cost estimate; more detail can be found in our Technical Documentation.



The graph above illustrates the estimated cumulative net benefits per-participant for the first fifty years beyond the initial investment in the program. We present these cash flows in discounted dollars. If the dollars are negative (bars below \$0 line), the cumulative benefits do not outweigh the cost of the program up to that point in time. The program breaks even when the dollars reach \$0. At this point, the total benefits to participants, taxpayers, and others, are equal to the cost of the program. If the dollars are above \$0, the benefits of the program exceed the initial investment.



The graph above illustrates the breakdown of the estimated cumulative benefits (not including program costs) per-participant for the first fifty years beyond the initial investment in the program. These cash flows provide a breakdown of the classification of dollars over time into four perspectives: taxpayer, participant, others, and indirect. "Taxpayers" includes expected savings to government and expected increases in tax revenue. "Participants" includes expected increases in earnings and expenditures for items such as health care and college tuition. "Others" includes benefits to people other than taxpayers and participants. Depending on the program, it could include reductions in crime victimization, the economic benefits from a more educated workforce, and the benefits from employer-paid health insurance. "Indirect benefits" includes estimates of the changes in the value of a statistical life and changes in the deadweight costs of taxation. If a section of the bar is below the \$0 line, the program is creating a negative benefit, meaning a loss of value from that perspective.



The graph above focuses on the subset of estimated cumulative benefits that accrue to taxpayers. The cash flows are divided into the source of the value.

Citations Used in the Meta-Analysis

- Gransky, L.A., & Jones, R.J. (1995). Evaluation of the post-release status of substance abuse program participants. Chicago: Illinois Criminal Justice Information Authority.
- Hall, E.A., Prendergast, M.L., Wellisch, J., Patten, M., & Cao, Y. (2004). Treating drug-abusing women prisoners: An outcomes evaluation of the Forever Free program. *The Prison Journal*, 84(1), 81-105.
- Halstead, I., & Poynton, S. (2016). The NSW Intensive Drug and Alcohol Treatment Program (IDATP) and recidivism: An early look at outcomes for referrals. Crime and Justice Bulletin, (192), 1-20.
- Hanson, G. (2000). *Pine Lodge intensive inpatient treatment program.* Tumwater: Washington State Department of Corrections, Planning and Research Section.
- Holmberg, S., & Öberg, J. (2012). Effects of drug treatment inits in Swedish prisons. *Journal of Scandinavian Studies in Criminology and Crime Prevention*, 13(1), 44-63.
- Jensen, E., & Kane, S. (2012). The effects of therapeutic community on recidivism up to four years after release from prison: A multisite study. *Criminal Justice and Behavior, 39*(8).
- Klebe, K.J., & O'Keefe, M. (2004). Outcome evaluation of the Crossroads to Freedom House and Peer I therapeutic communities (Document No. 208126). Washington, DC: National Institute of Justice.
- Pelissier, B., Rhodes, W., Saylor, W., Gaes, G., Camp, S.D., Vanyur, S.D., & Wallace, S. (2000). TRIAD drug treatment evaluation project final report of three-year outcomes: Part 1. Washington, DC: Federal Bureau of Prisons, Office of Research.
- Prendergast, M.L., Hall, E.A., Wexler, H.K., Melnick, G., & Cao, Y. (2004). Amity prison-based therapeutic community: 5-year outcomes. *The Prison Journal*, 84(1), 36-60.
- Taxman, F.S. & Spinner, D.L. (1997). Jail addiction services (JAS) demonstration project in Montgomery County, Maryland: Jail and community based substance abuse treatment program model. College Park, MD: University of Maryland.
- Tunis, S., Austin, J., Morris, M., Hardyman, P., & Bolyard, M. (1996). Evaluation of drug treatment in local corrections(Document No. NCJ 159313). Washington, DC: National Institute of Justice.
- Welsh, W.N., Zajac, G., & Bucklen, K.B. (2014). For whom does prison-based drug treatment work? Results from a randomized experiment. *Journal of Experimental Criminology*, 10(2), 151-177.
- Welsh, W.N., & Zajac, G. (2013). A multisite evaluation of prison-based drug treatment: Four-year follow-up results. The Prison Journal, 93(3), 251-271.
- Wexler, H.K., Falkin, G.P., & Lipton, D.S. (1990). Outcome evaluation of a prison therapeutic community for substance abuse treatment. *Criminal Justice and Behavior*, 17(1), 71-92.
- Zhang, S.X., Roberts, R.E.L., & McCollister, K.E. (2011). Therapeutic community in a California prison: Treatment outcomes after 5 years. *Crime & Delinquency*, 57(1), 82-101.

For further information, contact: (360) 664-9800, institute@wsipp.wa.gov

Printed on 03-21-2024



Washington State Institute for Public Policy