

Washington State Institute for Public Policy Benefit-Cost Results

Collaborative primary care for anxiety (general adult population) Adult Mental Health: Anxiety

Benefit-cost estimates updated December 2023. Literature review updated December 2016.

Current estimates replace old estimates. Numbers will change over time as a result of model inputs and monetization methods.

The WSIPP benefit-cost analysis examines, on an apples-to-apples basis, the monetary value of programs or policies to determine whether the benefits from the program exceed its costs. WSIPP's research approach to identifying evidence-based programs and policies has three main steps. First, we determine "what works" (and what does not work) to improve outcomes using a statistical technique called meta-analysis. Second, we calculate whether the benefits of a program exceed its costs. Third, we estimate the risk of investing in a program by testing the sensitivity of our results. For more detail on our methods, see our Technical Documentation.

Program Description: Collaborative primary care for anxiety integrates behavioral health and primary care services to treat patients with anxiety disorders including panic disorder, generalized anxiety disorder, and social anxiety disorder. In the collaborative care model, a care manager coordinates with a primary care provider and other specialists, like a psychologist or psychiatrist, to develop measurement-based treatment plans for individual patients. Care managers can be mental health providers (e.g psychologists) or non-behavioral specialists (e.g registered nurses or social workers) and are located in primary care settings. In this review, patients received treatment for 6 to 12 months.

Benefit-Cost Summary Statistics Per Participant						
Benefits to:						
Taxpayers	\$5,713	Benefit to cost ratio	\$18.79			
Participants	\$12,676	Benefits minus costs	\$17,501			
Others	\$389	Chance the program will produce				
Indirect	(\$293)	benefits greater than the costs	91%			
Total benefits	\$18,485					
Net program cost	(\$984)					
Benefits minus cost	\$17,501					

The estimates shown are present value, life cycle benefits and costs. All dollars are expressed in the base year chosen for this analysis (2022). The chance the benefits exceed the costs are derived from a Monte Carlo risk analysis. The details on this, as well as the economic discount rates and other relevant parameters are described in our Technical Documentation.

Meta-Analysis of Program Effects											
Outcomes measured	age effe	No. of effect	ct N	Adjusted effect sizes and standard errors used in the benefit-cost analysis					Unadjusted effect size (random effects		
		sizes		First time ES is estimated			Second time ES is estimated			model)	
				ES	SE	Age	ES	SE	Age	ES	p-value
Anxiety disorder	43	4	691	-0.244	0.088	44	-0.127	0.107	46	-0.300	0.001
Major depressive disorder	43	2	198	-0.109	0.164	44	-0.057	0.201	46	-0.137	0.402
Emergency department visits	43	1	116	-0.097	0.291	44	-0.051	0.356	46	-0.123	0.772
Hospitalization ^{^^}	43	1	116	0.144	0.450	44	n/a	n/a	n/a	0.182	0.684
Employment ^ ^	43	1	82	0.236	0.293	44	n/a	n/a	n/a	0.298	0.354

^{^^}WSIPP does not include this outcome when conducting benefit-cost analysis for this program.

Meta-analysis is a statistical method to combine the results from separate studies on a program, policy, or topic in order to estimate its effect on an outcome. WSIPP systematically evaluates all credible evaluations we can locate on each topic. The outcomes measured are the types of program impacts that were measured in the research literature (for example, crime or educational attainment). Treatment N represents the total number of individuals or units in the treatment group across the included studies.

An effect size (ES) is a standard metric that summarizes the degree to which a program or policy affects a measured outcome. If the effect size is positive, the outcome increases. If the effect size is negative, the outcome decreases.

Adjusted effect sizes are used to calculate the benefits from our benefit cost model. WSIPP may adjust effect sizes based on methodological characteristics of the study. For example, we may adjust effect sizes when a study has a weak research design or when the program developer is involved in the research. The magnitude of these adjustments varies depending on the topic area.

WSIPP may also adjust the second ES measurement. Research shows the magnitude of some effect sizes decrease over time. For those effect sizes, we estimate outcome-based adjustments which we apply between the first time ES is estimated and the second time ES is estimated. We also report the unadjusted effect size to show the effect sizes before any adjustments have been made. More details about these adjustments can be found in our Technical Documentation.

Detailed Monetary Benefit Estimates Per Participant								
Affected outcome:	Resulting benefits:1	Benefits accrue to:						
		Taxpayers	Participants	Others ²	Indirect ³	Total		
Anxiety disorder	Labor market earnings associated with anxiety disorder	\$5,335	\$12,568	\$0	\$0	\$17,904		
Anxiety disorder	Health care associated with anxiety disorder	\$377	\$107	\$389	\$189	\$1,062		
Major depressive disorder	Mortality associated with depression	\$0	\$1	\$0	\$11	\$12		
Program cost	Adjustment for deadweight cost of program	\$0	\$0	\$0	(\$492)	(\$492)		
Totals		\$5,713	\$12,676	\$389	(\$293)	\$18,485		

¹In addition to the outcomes measured in the meta-analysis table, WSIPP measures benefits and costs estimated from other outcomes associated with those reported in the evaluation literature. For example, empirical research demonstrates that high school graduation leads to reduced crime. These associated measures provide a more complete picture of the detailed costs and benefits of the program.

²"Others" includes benefits to people other than taxpayers and participants. Depending on the program, it could include reductions in crime victimization, the economic benefits from a more educated workforce, and the benefits from employer-paid health insurance.

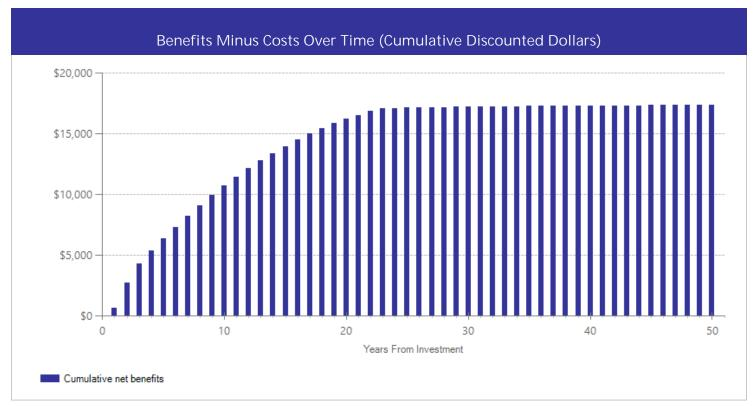
^{3&}quot;Indirect benefits" includes estimates of the net changes in the value of a statistical life and net changes in the deadweight costs of taxation.

Detailed Annual Cost Estimates Per Participant

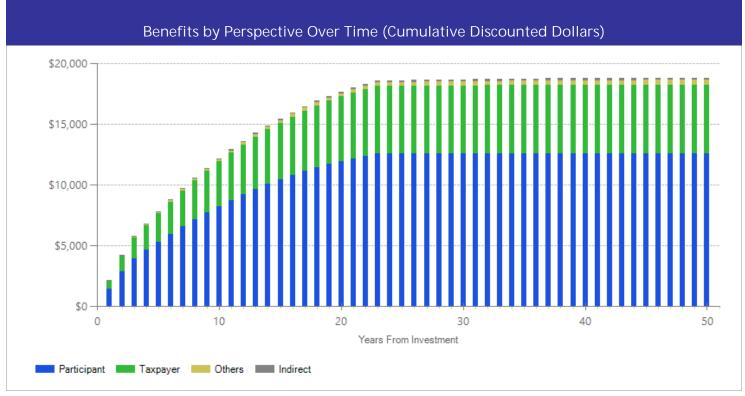
	Annual cost	Year dollars	Summary	
Program costs	\$834	2016	Present value of net program costs (in 2022 dollars)	(\$984)
Comparison costs	\$0	2016	Cost range (+ or -)	20%

Treatment cost estimates for this program reflect costs beyond treatment as usual. Costs are based on a weighted average of per-participants costs published in Adler et al. (2004), Katon et al. (1996), Katon et al. (1999), Rost et al. (2001), Simon et al. (2000), and Grochtdreis et al (2015). Cost-effectiveness of collaborative care for the treatment of depressive disorders in primary care: a systematic review. PLoS One 10(5): e0123078.

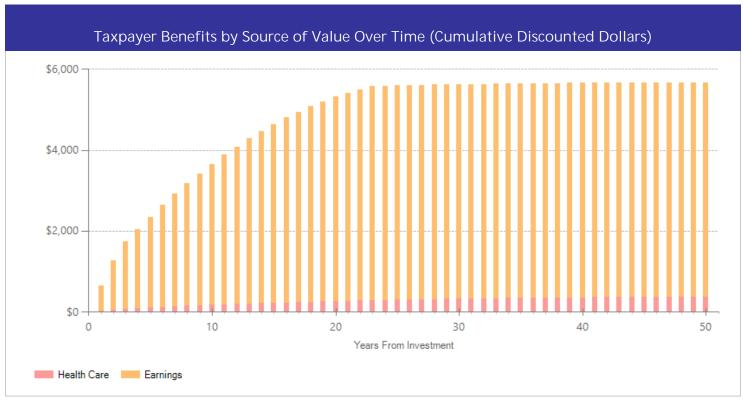
The figures shown are estimates of the costs to implement programs in Washington. The comparison group costs reflect either no treatment as usual, depending on how effect sizes were calculated in the meta-analysis. The cost range reported above reflects potential variation or uncertainty in the cost estimate; more detail can be found in our Technical Documentation.



The graph above illustrates the estimated cumulative net benefits per-participant for the first fifty years beyond the initial investment in the program. We present these cash flows in discounted dollars. If the dollars are negative (bars below \$0 line), the cumulative benefits do not outweigh the cost of the program up to that point in time. The program breaks even when the dollars reach \$0. At this point, the total benefits to participants, taxpayers, and others, are equal to the cost of the program. If the dollars are above \$0, the benefits of the program exceed the initial investment.



The graph above illustrates the breakdown of the estimated cumulative benefits (not including program costs) per-participant for the first fifty years beyond the initial investment in the program. These cash flows provide a breakdown of the classification of dollars over time into four perspectives: taxpayer, participant, others, and indirect. "Taxpayers" includes expected savings to government and expected increases in tax revenue. "Participants" includes expected increases in earnings and expenditures for items such as health care and college tuition. "Others" includes benefits to people other than taxpayers and participants. Depending on the program, it could include reductions in crime victimization, the economic benefits from a more educated workforce, and the benefits from employer-paid health insurance. "Indirect benefits" includes estimates of the changes in the value of a statistical life and changes in the deadweight costs of taxation. If a section of the bar is below the \$0 line, the program is creating a negative benefit, meaning a loss of value from that perspective.



The graph above focuses on the subset of estimated cumulative benefits that accrue to taxpayers. The cash flows are divided into the source of the value.

Citations Used in the Meta-Analysis

- Craske, M.G., Stein, M.B., Sullivan, G., Sherbourne, C., Bystritsky, A., Rose, R.D., . . . Roy-Byrne, P. (2011). Disorder-specific impact of coordinated anxiety learning and management treatment for anxiety disorders in primary care. *Archives of General Psychiatry*, 68(4), 378-88.
- Muntingh, A., van der Feltz-Cornelis, C., van Marwijk, H., Spinhoven, P., Assendelft, W., de Waal, M., Ader. A., van Balkom, A. (2014). Effectiveness of collaborative stepped care for anxiety disorders in primary care: a pragmatic cluster randomized controlled trial. *Psychotherapy and Psychosomatics*, 83(1), 37-44.
- Price, D., Beck, A., Nimmer, C., & Bensen, S. (2000). The treatment of anxiety disorders in a primary care HMO setting. The Psychiatric Quarterly, 71(1), 31-45.
- Rollman, B.L., Belnap, B.H., Mazumdar, S., Houck, P.R., Zhu, F., Gardner, W., . . . Shear, M.K. (2005). A randomized trial to improve the quality of treatment for panic and generalized anxiety disorders in primary care. *Archives of General Psychiatry*, 62(12), 1332-1341.

For further information, contact: (360) 664-9800, institute@wsipp.wa.gov

Printed on 03-22-2024



Washington State Institute for Public Policy

The Washington State Legislature created the Washington State Institute for Public Policy in 1983. A Board of Directors-representing the legislature, the governor, and public universities-governs WSIPP and guides the development of all activities. WSIPP's mission is to carry out practical research, at legislative direction, on issues of importance to Washington State.