Dialectical behavior therapy (DBT) for youth in state institutions

Juvenile Justice

Benefit-cost estimates updated December 2023. Literature review updated June 2019.

Current estimates replace old estimates. Numbers will change over time as a result of model inputs and monetization methods.

The WSIPP benefit-cost analysis examines, on an apples-to-apples basis, the monetary value of programs or policies to determine whether the benefits from the program exceed its costs. WSIPP's research approach to identifying evidence-based programs and policies has three main steps. First, we determine "what works" (and what does not work) to improve outcomes using a statistical technique called meta-analysis. Second, we calculate whether the benefits of a program exceed its costs. Third, we estimate the risk of investing in a program by testing the sensitivity of our results. For

more detail on our methods, see our Technical Documentation.

Program Description: Dialectical behavior therapy (DBT) is a cognitive behavioral treatment for individuals with complex mental disorders. DBT was originally developed by Marsha Linehan at the University of Washington to treat chronically suicidal individuals, but has been adapted for clients who have difficulty regulating their emotions.

DBT focuses on the following four objectives: 1) enhancing youth behavioral skills in dealing with difficult situations, 2) motivating youth to change dysfunctional behaviors, 3) ensuring the new skills are used in daily institutional life, and 4) training and consultation to improve the counselor's skills. DBT was delivered to youth convicted of crimes and serving sentences at a state juvenile institution. Participants received DBT over a period of 1 to 12 months.

Benefits to:		y Statistics Per Participant	
Taxpayers	\$11,616	Benefit to cost ratio	\$32.59
Participants	\$1,539	Benefits minus costs	\$53,499
Others	\$37,458	Chance the program will produce	
Indirect	\$4,581	benefits greater than the costs	93%
Total benefits	\$55,193		
Net program cost	(\$1,693)		
Benefits minus cost	\$53,499		

The estimates shown are present value, life cycle benefits and costs. All dollars are expressed in the base year chosen for this analysis (2022). The chance the benefits exceed the costs are derived from a Monte Carlo risk analysis. The details on this, as well as the economic discount rates and other relevant parameters are described in our Technical Documentation.

Meta-Analysis of Program Effects											
Outcomes measured	Treatment age	No. of effect sizes	Treatment N				standard errors used in the st analysis Second time ES is estimated			Unadjusted effect size (random effects model)	
				ES	SE	Age	ES	SE	Age	ES	p-value
Crime	15	1	62	-0.347	0.225	16	-0.347	0.225	24	-0.347	0.122

Meta-analysis is a statistical method to combine the results from separate studies on a program, policy, or topic in order to estimate its effect on an outcome. WSIPP systematically evaluates all credible evaluations we can locate on each topic. The outcomes measured are the types of program impacts that were measured in the research literature (for example, crime or educational attainment). Treatment N represents the total number of individuals or units in the treatment group across the included studies.

An effect size (ES) is a standard metric that summarizes the degree to which a program or policy affects a measured outcome. If the effect size is positive, the outcome increases. If the effect size is negative, the outcome decreases.

Adjusted effect sizes are used to calculate the benefits from our benefit cost model. WSIPP may adjust effect sizes based on methodological characteristics of the study. For example, we may adjust effect sizes when a study has a weak research design or when the program developer is involved in the research. The magnitude of these adjustments varies depending on the topic area.

WSIPP may also adjust the second ES measurement. Research shows the magnitude of some effect sizes decrease over time. For those effect sizes, we estimate outcome-based adjustments which we apply between the first time ES is estimated and the second time ES is estimated. We also report the unadjusted effect size to show the effect sizes before any adjustments have been made. More details about these adjustments can be found in our Technical Documentation.

	Detailed Moneta	ary Benefit Es	timates Per Pa	articipant			
Affected outcome:	Resulting benefits: ¹	Benefits accrue to:					
		Taxpayers	Participants	Others ²	Indirect ³	Total	
Crime	Criminal justice system	\$11,022	\$0	\$36,544	\$5,511	\$53,077	
Crime	Labor market earnings associated with high school graduation	\$761	\$1,792	\$990	\$0	\$3,543	
Crime	Costs of higher education	(\$167)	(\$253)	(\$76)	(\$84)	(\$581)	
Program cost	Adjustment for deadweight cost	\$0	\$0	\$0	(\$847)	(\$847)	
Totals		\$11,616	\$1,539	\$37,458	\$4,581	\$55,193	

¹In addition to the outcomes measured in the meta-analysis table, WSIPP measures benefits and costs estimated from other outcomes associated with those reported in the evaluation literature. For example, empirical research demonstrates that high school graduation leads to reduced crime. These associated measures provide a more complete picture of the detailed costs and benefits of the program.

²"Others" includes benefits to people other than taxpayers and participants. Depending on the program, it could include reductions in crime victimization, the economic benefits from a more educated workforce, and the benefits from employer-paid health insurance.

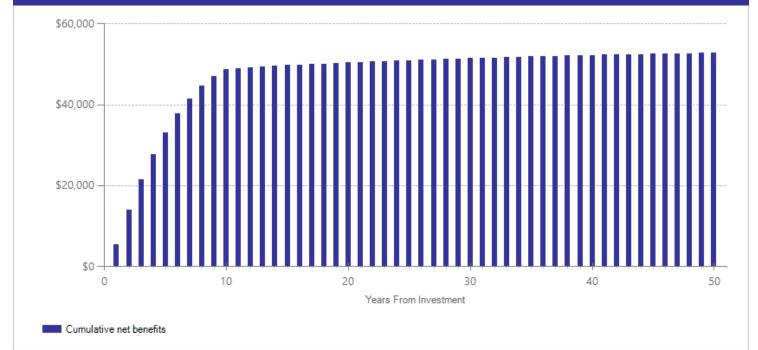
³"Indirect benefits" includes estimates of the net changes in the value of a statistical life and net changes in the deadweight costs of taxation.

Detailed Annual Cost Estimates Per Participant								
	Annual cost	Year dollars	Summary					
Program costs Comparison costs	\$1,493 \$0	2018 2018	Present value of net program costs (in 2022 dollars) Cost range (+ or -)	(\$1,693) 50%				

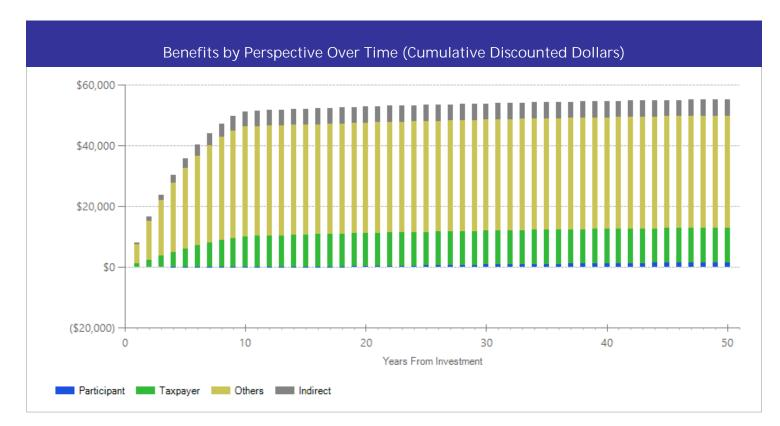
The per-participant cost includes the wages of service providers (Corrections Mental Health Counselors) and supplies. We assume that each participant receives two and a half hours of group therapy and one hour of individual therapy per week over six months. We assume that there are eight participants in the average therapy group. We use hourly wages for Corrections Mental Health Counselors from the Office of Financial Management (https://ofm.wa.gov/state-human-resources/compensation-job-classes/ClassifiedJobListing/SalaryRange/1208) and multiply this by 1.44 to account for benefits.

The figures shown are estimates of the costs to implement programs in Washington. The comparison group costs reflect either no treatment or treatment as usual, depending on how effect sizes were calculated in the meta-analysis. The cost range reported above reflects potential variation or uncertainty in the cost estimate; more detail can be found in our Technical Documentation.

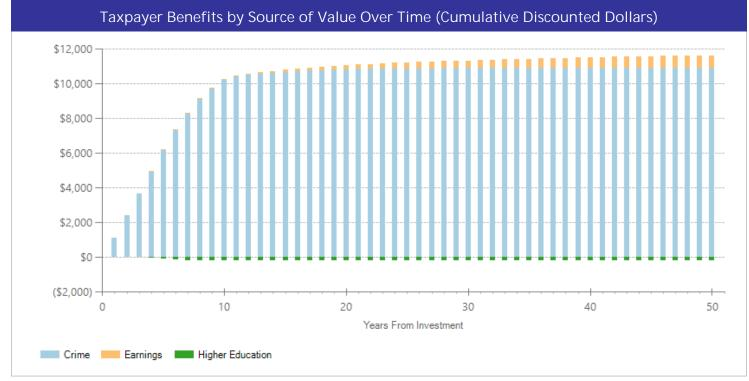
Benefits Minus Costs Over Time (Cumulative Discounted Dollars)



The graph above illustrates the estimated cumulative net benefits per-participant for the first fifty years beyond the initial investment in the program. We present these cash flows in discounted dollars. If the dollars are negative (bars below \$0 line), the cumulative benefits do not outweigh the cost of the program up to that point in time. The program breaks even when the dollars reach \$0. At this point, the total benefits to participants, taxpayers, and others, are equal to the cost of the program. If the dollars are above \$0, the benefits of the program exceed the initial investment.



The graph above illustrates the breakdown of the estimated cumulative benefits (not including program costs) per-participant for the first fifty years beyond the initial investment in the program. These cash flows provide a breakdown of the classification of dollars over time into four perspectives: taxpayer, participant, others, and indirect. "Taxpayers" includes expected savings to government and expected increases in tax revenue. "Participants" includes expected increases in earnings and expenditures for items such as health care and college tuition. "Others" includes benefits to people other than taxpayers and participants. Depending on the program, it could include reductions in crime victimization, the economic benefits from a more educated workforce, and the benefits from employer-paid health insurance. "Indirect benefits" includes estimates of the changes in the value of a statistical life and changes in the deadweight costs of taxation. If a section of the bar is below the \$0 line, the program is creating a negative benefit, meaning a loss of value from that perspective.



The graph above focuses on the subset of estimated cumulative benefits that accrue to taxpayers. The cash flows are divided into the source of the value.

Citations Used in the Meta-Analysis

Drake, E., & Barnoski, R. (2006). *Recidivism findings for the Juvenile Rehabilitation Administration's dialectical behavior therapy program: Final report.* Olympia, WA. Washington State Institute for Public Policy.

For further information, contact: (360) 664-9800, institute@wsipp.wa.gov Printed on 03-21-2024

Washington State Institute for Public Policy

The Washington State Legislature created the Washington State Institute for Public Policy in 1983. A Board of Directors-representing the legislature, the governor, and public universities-governs WSIPP and guides the development of all activities. WSIPP's mission is to carry out practical research, at legislative direction, on issues of importance to Washington State.