Washington State Institute for Public Policy Benefit-Cost Results

Intensive advising (for 2-year college students) Higher Education

Benefit-cost estimates updated December 2023. Literature review updated November 2017.

Current estimates replace old estimates. Numbers will change over time as a result of model inputs and monetization methods.

The WSIPP benefit-cost analysis examines, on an apples-to-apples basis, the monetary value of programs or policies to determine whether the benefits from the program exceed its costs. WSIPP's research approach to identifying evidence-based programs and policies has three main steps. First, we determine "what works" (and what does not work) to improve outcomes using a statistical technique called meta-analysis. Second, we calculate whether the benefits of a program exceed its costs. Third, we estimate the risk of investing in a program by testing the sensitivity of our results. For

more detail on our methods, see our Technical Documentation.

Program Description: Intensive advising is a comprehensive and personalized form of academic advising intended to increase persistence, feelings of social integration, and academic performance. Academic counselors contact students frequently, and students are expected—or required—to meet with their advisors frequently. Advisors help students explore matters related to course selection, career choices, study habits, and personal or family issues. The populations in this meta-analysis were full-time freshman students at public 2-year colleges. Students receive intensive advising during their first two semesters of college. While student-to-counselor ratios in typical counseling programs can average more than 1,000 to 1, intensive advising can require student-to-counselor ratios of less than to 200 to 1.

Benefit-Cost Summary Statistics Per Participant							
Benefits to:							
Taxpayers	(\$598)	Benefit to cost ratio	(\$6.05)				
Participants	(\$2,451)	Benefits minus costs	(\$6,751)				
Others	(\$2,578)	Chance the program will produce					
Indirect	(\$167)	benefits greater than the costs	18%				
Total benefits	(\$5,794)						
Net program cost	(\$957)						
Benefits minus cost	(\$6,751)						

The estimates shown are present value, life cycle benefits and costs. All dollars are expressed in the base year chosen for this analysis (2022). The chance the benefits exceed the costs are derived from a Monte Carlo risk analysis. The details on this, as well as the economic discount rates and other relevant parameters are described in our **Technical Documentation**.

Meta-Analysis of Program Effects											
Outcomes measured	Treatment age	No. of Tre effect sizes	Treatment N	Adjusted effect sizes and standard errors used in the benefit-cost analysis					Unadjusted effect size (random effects		
				First time ES is estimated			Second time ES is estimated			model)	
				ES	SE	Age	ES	SE	Age	ES	p-value
Remedial credits earned [^]	24	1	1073	0.086	0.043	27	n/a	n/a	n/a	0.086	0.046
College grade point average $^{\wedge}$	24	2	1093	-0.006	0.059	27	n/a	n/a	n/a	-0.006	0.917
Graduate with 2-year degree	24	1	1073	-0.105	0.323	27	-0.105	0.323	27	-0.105	0.744
Transfer from 2- to 4-year college	24	1	1073	-0.077	0.058	27	-0.077	0.058	27	-0.077	0.181
Persistence into 2nd year	24	1	1073	0.098	0.053	27	0.098	0.053	27	0.098	0.064
Persistence into 3rd year	24	1	1073	0.079	0.056	27	0.079	0.056	27	0.079	0.155

[^]WSIPP's benefit-cost model does not monetize this outcome.

Meta-analysis is a statistical method to combine the results from separate studies on a program, policy, or topic in order to estimate its effect on an outcome. WSIPP systematically evaluates all credible evaluations we can locate on each topic. The outcomes measured are the types of program impacts that were measured in the research literature (for example, crime or educational attainment). Treatment N represents the total number of individuals or units in the treatment group across the included studies.

An effect size (ES) is a standard metric that summarizes the degree to which a program or policy affects a measured outcome. If the effect size is positive, the outcome increases. If the effect size is negative, the outcome decreases.

Adjusted effect sizes are used to calculate the benefits from our benefit cost model. WSIPP may adjust effect sizes based on methodological characteristics of the study. For example, we may adjust effect sizes when a study has a weak research design or when the program developer is involved in the research. The magnitude of these adjustments varies depending on the topic area.

WSIPP may also adjust the second ES measurement. Research shows the magnitude of some effect sizes decrease over time. For those effect sizes, we estimate outcome-based adjustments which we apply between the first time ES is estimated and the second time ES is estimated. We also report the unadjusted effect size to show the effect sizes before any adjustments have been made. More details about these adjustments can be found in our Technical Documentation.

Detailed Monetary Benefit Estimates Per Participant								
Affected outcome:	Resulting benefits: ¹	Benefits accrue to:						
		Taxpayers	Participants	Others ²	Indirect ³	Total		
Persistence into 2nd year	Labor market earnings associated with higher education	\$502	\$1,183	\$624	\$0	\$2,309		
Persistence into 2nd year	Costs of higher education	(\$303)	(\$140)	\$0	(\$151)	(\$594)		
Program cost	Adjustment for deadweight cost of program	\$0	\$0	\$0	(\$16)	(\$7,509)		
Totals		(\$598)	(\$2,451)	(\$2,578)	(\$167)	(\$5,794)		

¹In addition to the outcomes measured in the meta-analysis table, WSIPP measures benefits and costs estimated from other outcomes associated with those reported in the evaluation literature. For example, empirical research demonstrates that high school graduation leads to reduced crime. These associated measures provide a more complete picture of the detailed costs and benefits of the program.

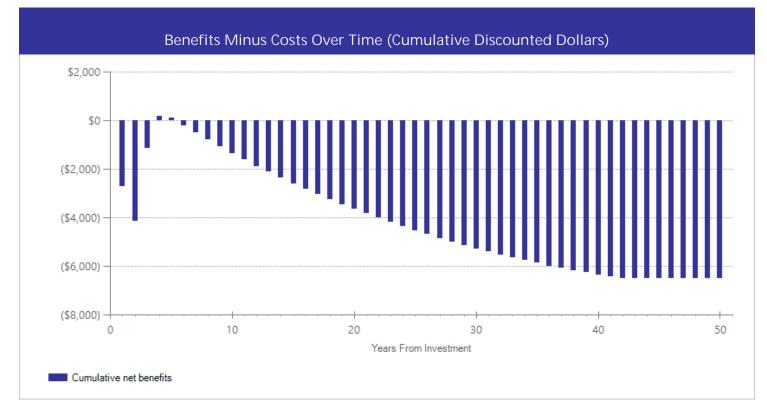
²"Others" includes benefits to people other than taxpayers and participants. Depending on the program, it could include reductions in crime victimization, the economic benefits from a more educated workforce, and the benefits from employer-paid health insurance.

³"Indirect benefits" includes estimates of the net changes in the value of a statistical life and net changes in the deadweight costs of taxation.

Detailed Annual Cost Estimates Per Participant								
	Annual cost	Year dollars	Summary					
Program costs Comparison costs	\$733 \$0	2009 2009	Present value of net program costs (in 2022 dollars) Cost range (+ or -)	(\$957) 10%				

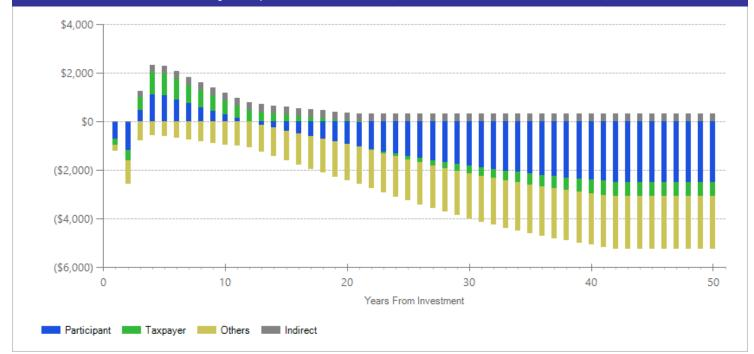
Total costs include counselor and staff time using average Washington State compensation costs (including benefits) (as reported by the Office of Financial Management). The cost estimate includes a \$300 annual stipend as reported by Scrivener & Weiss (2009).

The figures shown are estimates of the costs to implement programs in Washington. The comparison group costs reflect either no treatment or treatment as usual, depending on how effect sizes were calculated in the meta-analysis. The cost range reported above reflects potential variation or uncertainty in the cost estimate; more detail can be found in our Technical Documentation.

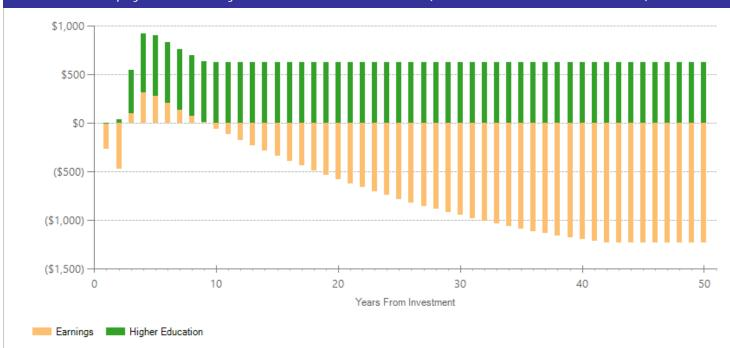


The graph above illustrates the estimated cumulative net benefits per-participant for the first fifty years beyond the initial investment in the program. We present these cash flows in discounted dollars. If the dollars are negative (bars below \$0 line), the cumulative benefits do not outweigh the cost of the program up to that point in time. The program breaks even when the dollars reach \$0. At this point, the total benefits to participants, taxpayers, and others, are equal to the cost of the program. If the dollars are above \$0, the benefits of the program exceed the initial investment.

Benefits by Perspective Over Time (Cumulative Discounted Dollars)



The graph above illustrates the breakdown of the estimated cumulative benefits (not including program costs) per-participant for the first fifty years beyond the initial investment in the program. These cash flows provide a breakdown of the classification of dollars over time into four perspectives: taxpayer, participant, others, and indirect. "Taxpayers" includes expected savings to government and expected increases in tax revenue. "Participants" includes expected increases in earnings and expenditures for items such as health care and college tuition. "Others" includes benefits to people other than taxpayers and participants. Depending on the program, it could include reductions in crime victimization, the economic benefits from a more educated workforce, and the benefits from employer-paid health insurance. "Indirect benefits" includes estimates of the changes in the value of a statistical life and changes in the deadweight costs of taxation. If a section of the bar is below the \$0 line, the program is creating a negative benefit, meaning a loss of value from that perspective.



Taxpayer Benefits by Source of Value Over Time (Cumulative Discounted Dollars)

The graph above focuses on the subset of estimated cumulative benefits that accrue to taxpayers. The cash flows are divided into the source of the value.

Citations Used in the Meta-Analysis

Conklin, J.F. (2009). The impact of developmental and intrusive academic advising on grade point average, retention, and satisfaction with advising and the nursing program among first semester nontraditional associate degree nursing students. (Doctoral dissertation). Walden University.

Scrivener, S., & Weiss, M.J. (2009). More guidance, better results? Three-year effects of an enhanced student services program at two community colleges. New York, NY: Manpower Demonstration Research Corporation

For further information, contact: (360) 664-9800, institute@wsipp.wa.gov

Printed on 03-21-2024

Washington State Institute for Public Policy

The Washington State Legislature created the Washington State Institute for Public Policy in 1983. A Board of Directors-representing the legislature, the governor, and public universities-governs WSIPP and guides the development of all activities. WSIPP's mission is to carry out practical research, at legislative direction, on issues of importance to Washington State.